5-DAY VOCABULARY TEACHING PLAN



DAY 1 Introduce Target Vocabulary in Context

Materials: Concept web, words in context sheet, word smart graphic organizer

- Introduce vocabulary words and activate prior knowledge through discussion using a concept web, pictures, models, or toys.
- To provide a basis for understanding and discussion, read the words in context worksheet aloud with students. If appropriate, have them generate their own examples of words in context.

Classwork/Homework: Have students complete the word smart graphic organizer for select words. Encourage them to generate a synonym and an antonym, draw a picture, write a sentence, and formulate a definition for each selected vocabulary word, as appropriate for your group of students.

DAY 2 Use Vocabulary in Context and Reinforce Meaning

Materials: Word cards, definition cards, analogy worksheet, cloze sentence worksheet

- Review the word smart assignment from DAY 1. Allow students to discuss and compare their definitions and make revisions on their word smart worksheet.
- Give students the definition cards and have them check the part of speech and match the definition with the corresponding word card. If appropriate, give them the opportunity to use the definition cards to check and revise the definitions they wrote on their word smart worksheets.
- Using the word cards, encourage students to do an open sort or sort the words by part of speech. Additionally, you may choose to review the analogy worksheet with students. If appropriate, have them generate their own analogies.

Classwork/Homework: Have students apply their understanding of the vocabulary words by completing the cloze sentence worksheet.

DAY 3 Introduce and Apply Word-Attack Skills

Materials: Word analysis worksheet or material for the exploration activity

- Review the cloze sentence assignment from DAY 2.
- Introduce and discuss the word analysis or exploration activity to reinforce a skill, such as part of speech, common affixes, synonyms, antonyms, multiple meaning words, and so on.

Classwork/Homework: To reinforce word analysis skills, have students complete the word analysis worksheet or activity.

DAY 4 Review and Apply Words

Materials: Word cards, vocabulary game, concept completion worksheet

- Review the word analysis assignment from DAY 3.
- Choose a vocabulary game and have students play it to reinforce and review word meaning.

Classwork/Homework: To review and reinforce understanding, have students complete the concept completion worksheet.

DAY 5 Assess

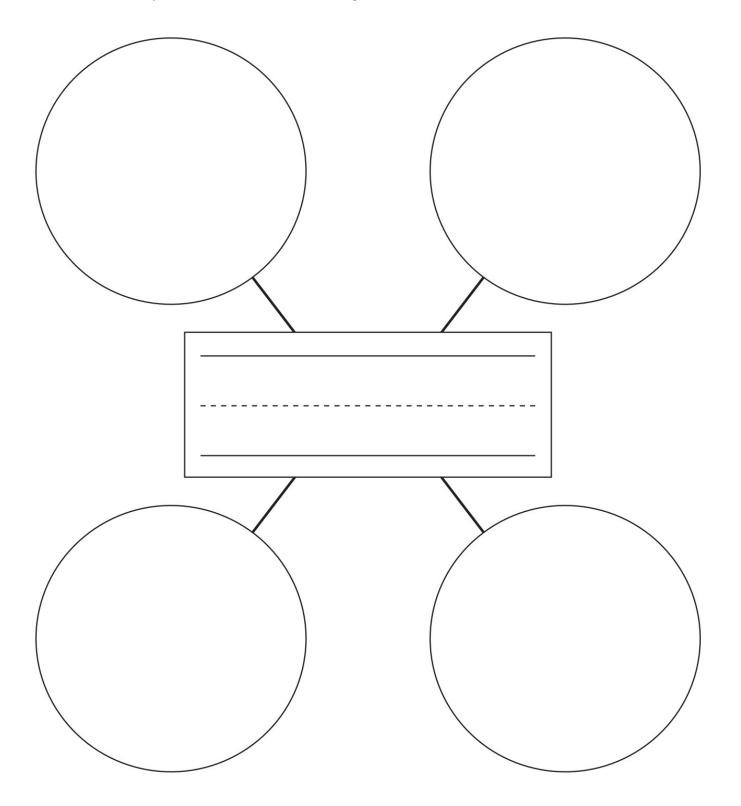
Materials: Assessment, demonstration activity worksheet

- Review the concept completion worksheet from DAY 4.
- Have students complete the multiple-choice assessment by either writing the correct choice in the blank or filling in the correct bubble.
- As an alternative assessment, have students participate in an activity selected from the vocabulary games sheet.



Name: _

INSTRUCTIONS: Â Have students write a topic or word in the rectangle. Then have them write or draw details about the topic or word in the surrounding circles.





Hispanic (adjective)

African

Americans

(noun)

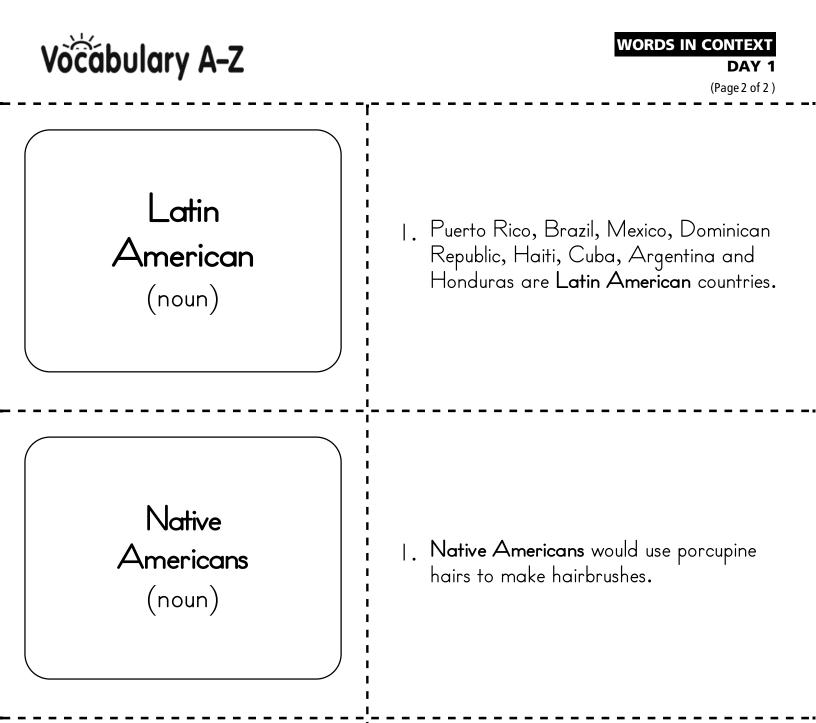
African

heritage (adjective)

- Hispanic, or Latino, people were living in many parts of North America before the United States became a country.
- 2. Brazilians are not **Hispanic** because their native language is Portuguese, not Spanish.
- 3. Currently, the word *Hispanic* usually means coming from Spanish-speaking Latin America.

|. African Americans are descendants of enslaved Africans and Europeans.

 Arnaldo Tamayo Mendez is from Cuba and the first person of African heritage to fly in space.



Name: _____

INSTRUCTIONS: Have students write a word in each box and then draw a picture that defines it.

Word:	Word: Draw:
Word:	Word:
Draw:	Draw:

Hispanic	of or relating to Spanish- speaking countries, especially Latin American countries <i>(adjective)</i>
African Americans	The second largest ethnic groups in the United States and are of West African and European ancestry, and some also have Native American ancestry. <i>(noun)</i>
African heritage	Includes people in Latin American countries that are Mulatto (African and white), Zambo or Chino (native and African), Pardo (African, native, white) and Mestizo (native and white). (adjective)

Latin American	a person born in Latin America, ancestors are from Latin America and speak Spanish, Portuguese or French. <i>(noun)</i>
Native Americans	The indigenous people, the first people who lived on North and South America for many years. (noun)

I



Name: .

An **analogy** shows a relationship between two sets of words. The words in the first pair must have the same relationship as the words in the second pair. To complete an analogy with a missing word, you must first discover the relationship between the completed pair. (Example: *Cat is to meow as dog is to bark.*)

Canada

INSTRUCTIONS: Have students determine the relationship between the first pair of words. Then have them use the words in the word box to complete the second pair of words.

Hispanic is to Latin America ... as... Canadian is to |.

Nan	ne:
	Hispanic African Americans African heritage
	Latin American
	RUCTIONS: Have students use the vocabulary words in the word box above to complete the ences below.
.	people most likely have ancestors from
	Mexico, Central America, or South America.
2.	Puerto Rico, Brazil, Mexico, Dominican Republic, Haiti, Cuba,
	Argentina and Honduras are countries.
3.	are descendants of enslaved Africans and
	Europeans.
4.	Arnaldo Tamayo Mendez Mis from Cuba and is the first person
	of to fly in space.



Name: _____

Native Americans

INSTRUCTIONS: Have students use the vocabulary words in the word box above to complete the sentences below.

	<u></u>							
5.		would	use	porcu	oine	hairs	to	make

hairbrushes.



Name: _____

A noun is a person, place, thing, or idea. If the noun is the name of a person or a specific place, it is called a **proper noun**. A proper noun is always capitalized.

INSTRUCTIONS: Have students read the words below. Have them decide whether each word is best classified as a person, place, thing, or idea. Then have them write each word in the appropriate column. Next, have them use each word in a sentence. Finally, have them write three words that are not nouns.

Latin American African Americans Native Americans

PERSON	PLACE	THING	IDEA

Use each noun from the table in a sentence.



Name: ____

A noun is a person, place, thing, or idea. If the noun is the name of a person or a specific place, it is called a **proper noun**. A proper noun is always capitalized.

- - - - - - - - - -

Write three words that are not nouns.

Võõábulary A-Z

INSTRUCTIONS: Assign one or more of the following activities to reinforce the function of nouns.

NOUNS

Draw a Picture

Materials: Word cards; box or envelope; paper; pencils, markers, or crayons Place all the word cards in a box or envelope. Have students pull out a word card and draw a picture of the chosen word. Encourage them to draw a picture that illustrates the word's meaning.

Make a Picture Dictionary

Materials: Paper; pencils, markers, or crayons Have students create a picture dictionary for the word list by writing their own definitions and drawing their own illustrations in their book.

Make a Sentence

Materials: Word cards, box or envelope, strips of paper

Place all the word cards in a box or envelope. Have students pull out a word card and use their chosen word to create a written or oral sentence.

Match a Word

Materials: Word cards, tape, box or envelope

Place all the word cards in a box or envelope. Have students pull out a word card and tape it onto an object in the classroom using the word as a label.

Mime It!

Materials: Word cards, box or envelope

Place all the word cards in a box or envelope. Have students pull out a word card and act it out. Have classmates try to guess the word.

Pick a Synonym or Antonym

Materials: Word cards

Place all the word cards in a box or envelope. Have students pull out a word card and give a synonym or an antonym for the chosen word. (You may choose to omit words that do not have synonyms or antonyms, or you may choose to include them as points of discussion.)

Name:

A **verb** shows action or a state of being. (I would *be* happy to *run* to the store for you.) An **adverb** describes a verb; it tells how, when, or where an action happened.

(Sam ran *quickly* across the street.)

A noun is a person, place, thing, or idea (nurse, school, plant, peace).

An adjective describes a noun. (A *beautiful* butterfly landed on the *yellow* flower.)

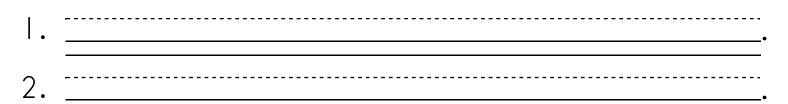
INSTRUCTIONS: Have students circle any verbs, cross out any nouns, underline any adjectives with a single line, and underline any adverbs with a double line. Then have them write a sentence using each word as the part of speech indicated. Finally, have them write two sentences that use at least one verb, adverb, noun, and/or adjective.

	Hispanic Native Americans Latin American
	African Americans African heritage
Ι.	•
2.	•
3.	
4.	•
5.	

Name: _

A verb shows action or a state of being. (I would *be* happy to *run* to the store for you.) An adverb describes a verb; it tells how, when, or where an action happened. (Sam ran *quickly* across the street.) A noun is a person, place, thing, or idea (*nurse, school, plant, peace*). An adjective describes a noun. (A *beautiful* butterfly landed on the *yellow* flower.)

Write two sentences that use at least one verb, adverb, noun, and/or adjective.



VOCABULARY GAMES



Concentration

Materials: Word cards, definition cards

Make copies of the reproducible word and definition cards. Cut them out. Place the cards face down on a table. Have students match each word card with its corresponding definition card.

Draw It

Materials: Word cards, definition cards, dry-erase board and marker

Make two-sided copies of the reproducible word and definition cards so that the words are on one side of the page and the corresponding definitions are on the flip side. Place all the word cards in a box or envelope. Have a student pick a card and not allow his or her classmates to see it. Then have the student draw a picture of the word on a dry-erase board while the other players guess the word. The first player to correctly guess the word gets to keep the word card. The player holding the most word cards at the end of the game wins.

Flash Cards

Materials: Word cards, definition cards

Make two-sided copies of the reproducible word and definition cards, and cut them apart so that the words are on one side of the cards and the corresponding definitions are on the flip side. Have students quiz each other on word meaning using the cards. Then, to assess understanding, hold up each card (word side out) and have students say the word's meaning. After you've made your way through the entire deck, flip the cards over (definition side out) and have students say the word based on the definition.

I Would, I Wouldn't

Materials: Word cards

Make copies of the word cards. Place all the word cards in a box or envelope and have pairs of students choose a word. Have the first student in the pair begin the game by using his or her vocabulary word to complete a sentence that begins with: "I wouldâ€!" (I would like to know more about how a tornado is formed.) The second student in the pair then follows by using the same vocabulary word to complete a sentence that begins with: "I wouldn't everâ€!" (I wouldn't ever want to get caught in a tornado.) As pairs of students continue to pick words and complete "I wouldâ€!" and "I wouldn'tâ€!" sentences, encourage responses that show they understand the meaning of the word.

Jumble It

Materials: Word list, writing paper

Place a vocabulary word list where everyone can see it and give each student a sheet of writing paper. Explain that students are to make a word jumble for a partner. They are to choose the vocabulary words at random and write them, one word per line, in a mixed-up fashion in a column along the left side of their paper, leaving room on the right side for their partner to unscramble the word. When students have finished jumbling their words, have them trade papers with their partner to solve each other's jumble. The first partner to unscramble the words correctly is the winner.

Once Upon a Time

Materials: Word cards

Make copies of the word cards. Cut them apart and place them face down in front of a pair or group of students. Have students take turns drawing a word card and using the word to complete the sentence, "Once upon a time, lâ€l" (This activity can be completed aloud or in writing.)

It's in the Bag

Materials: Word cards, action cards, sentence cards, three paper bags

Make a copy of each set of cards (word cards, action cards, and sentence cards). Place each set of cards in a separate paper bag. Label one bag "Word Bag," one "Action Bag," and one "Sentence Bag." Then have each student pick a word card from the Word Bag and read the card aloud. Next, have him or her pick a card from the Action and/or Sentence Bag and use his or her chosen vocabulary word to do as the card(s) instruct. For an added challenge, allow students to select more than one action or sentence card to use with their word. Play until each student has had the chance to read and use his or her word, or as time allows.

Quick Change

Materials: Word list, dry-erase marker, old sock, plastic-topped desk or dry-erase board for each player

Have students stand in front of their plastic-topped (NOT wooden) desk with a dry-erase marker and an old sock. Post the vocabulary list where everyone can see it. Tell students that when you say "go," they are to choose a word on the list and draw a picture of it on their desk or dry-erase board. When you say "stop," they are to stop and move to the desk to their right. Then have each student guess which vocabulary word is depicted in the drawing on their new desk. They should then check their answer with the person to their right who drew it. Then have them erase that drawing and begin playing again with a different word. Allow students to continue moving around the room, drawing each new word at a new desk. The game ends when all the words have been used or time runs out.

Scavenger Hunt

Materials: Word cards, newspapers, textbooks, magazines

Have students go on a scavenger hunt by searching in newspapers, textbooks, and magazines for the words on the vocabulary word list.

Story Train

Materials: Word cards, writing paper

Hand each student a word card and a sheet of writing paper. Explain that the goal of the game is to complete group stories. Give students a specific time limit in which to write, such as two minutes. Have them use the word on their word card to begin writing a story. At the end of the allotted time period, have them pass their story paper to the student on their left. Each student should then read the beginning of the story he or she received and add to it using his or her word card. Before ending the exercise, let students know that the last round has begun and have them write a conclusion to the story. Invite those who write the conclusion to read the entire story aloud.

Word Associations

Materials: Word cards, timer

Make copies of the word cards. Cut them apart and place them face down in front of a group of at least four students. Have students take turns drawing a card. After everyone has drawn a card, start the timer. Have one member of the group name all the things he or she can associate with his or her word in the time allotted. Have another player record the words and another player tally how many words were named. Then have another player check the associations. When the timer is done, players may challenge any association the featured player named. If the player cannot justify the association, the player loses 5 points. If the player can justify the association, the challenger loses 5 points. Play continues until all the words have been played or until time runs out. All unchallenged words earn 1 point for the player. The player with the most points at the end of the game wins.

Word Lotto

Materials: Word cards, definition cards

Make copies of the reproducible word cards and definition cards. Place the word cards face up on the table. Place the definitions in a stack face down. Have players draw a definition card and match it to the word card. You may wish to play again using the definition cards face up and the word cards in a stack face down.

Wordo

Materials: Wordo game board, word cards, definition cards, place markers

Make copies of the reproducible Wordo game board to hand out to students. Write each of the vocabulary words on the board. Then have students write each word once in any blank square on their Wordo game board. Have them read the word or definition for each vocabulary word one at a time. Have students use a place marker to cover the square on their paper that contains the word you read or defined. The first student to fill in a row of squares shouts "Wordo!" and wins. Verify student answers by having them read each covered word and then telling you the word's definition.

Which Word?

Materials: Word cards

Make copies of the word cards. Cut them apart and place them face down in front of a pair or group of students. Have students take turns drawing two cards at a time. Begin by having the first player use one of the chosen words to complete a sentence that begins with: "Which word would I use�" Then have the speaker show his or her words and ask the other player(s) to choose which word the speaker was thinking of when composing his or her sentence.

Example:

eye

ear

Which word would I use to hear a cat meowing?

Use the word in a sentence with a hippopotamus.	Use the word in a sentence with an alien.
Tocabulary A-Z	Vocabulary A-Z
Use the word in a sentence	Use the word in a sentence
with a peanut butter and jelly sandwich.	With a chicken.
Use the word in a sentence with a superhero.	Use the word in a sentence with a lizard.
Vocabulary A-Z	Vocabulary A-Z
Use the word in a sentence with a scientist.	Use the word in a sentence with a monkey.
locabulary A-Z	Vocabulary A-Z
Use the word in a sentence	Use the word in a sentence
with the president.	with a worm.
(Jocabulary A-Z	Vocabulary A-Z

- -

- -

- -

- -

- -

Use the word in a sentence with a gooey lollipop.	Use the word in a sentence with a banana.	
locabulary A-Z	Vocabulary A-Z	
Use the word in a sentence	Use the word in a sentence	
with a million dollars.	about taking a test.	
Vốcăbulary A-ZSENTENCE CARD	Vốcábulary A-Z	
Use the word in a sentence	Use the word in a sentence	
about a rock concert.	about a video game.	
Vočábulary A-ZSENTENCE CARD	Vocabulary A-Z	
Use the word in a sentence about eating something	Use the word in a sentence about sailing across the	
that tastes bad.	ocean.	
Vocabulary A-Z	Vocabulary A-Z SENTENCE CARD	
Use the word in a sentence about a mysterious box.	Use the word in a sentence about winning a contest.	
Vốcábulary A-Z	Vocabulary A-Z	

- -

- -

- -

- -

- -

Use the word in a sentence about reaching a goal.	Use the word in a sentence about a football game
căbulary A-Z	(Vocabulary A-Z
Use the word in a sentence with a friend.	Use the word in a sentence with a funny hat.
ocabulary A-Z	(Vocabulary A-Z
Use the word in a sentence with Elvis.	Use the word in a sentence with a magician.
ocăbulary A-Z	Vocabulary A-Z SENTENCE CARD
Use the word in a sentence about a vacation.	Use the word in a sentence about life in the city.
Võčábulary A-Z	(Vocabulary A-Z
Use the word in a sentence about living on the moon.	Use the word in a sentence about saving the day.
(Jočábulary A-Z	(Vocabulary A-Z

- -

- -

- -

- -

- -

Give a Synonym.	Give a Synonym.
oction card	Vocabulary A-ZACTION CARD
Give an antonym.	Give an antonym.
Cocabulary A-Z ACTION CARD) (Võčābulary Α-Ζ
Use the word in a Sentence.	Use the word in a Sentence.
locabulary A-Z) (Vocabulary A-Z
Show the word without talking.	Show the word without talking.
Tocabulary A-Z) (Vocabulary Α-Ζ
Describe it!	Describe it!
Tocabulary A-ZACTION CARD) (Voccabulary A-Z



Have another player take the card holders turn.

AMHOTINO VOCABULARY K CHAPTER 2 LIST 1

THE CHANCE CARDS CAN BE USED WITH ANY CARD GAME.

Have another player take the card holders turn.

0		
Wordo	* Freeder * *	



Name: _____

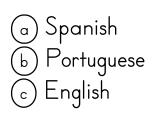
INSTRUCTIONS: Have students use what they know about the vocabulary words to complete the following sentences.

I. If you are Hispanic, your ancestors come from

Name:

INSTRUCTIONS: Have students choose the best answer to complete each statement.

I. A Hispanic person has ancestors who spoke



2. ____ means The second largest ethnic groups in the United States and are of West African and European ancestry, and some also have Native American ancestry.

a) African heritage
 b) African Americans
 c) Native Americans

3. ____ means Includes people in Latin American countries that are Mulatto (African and white), Zambo or Chino (native and African), Pardo (African, native, white) and Mestizo (native and white).

a) Latin American
 b) African heritage
 c) African Americans

Name:

INSTRUCTIONS: Have students choose the best answer to complete each statement.

4. _____ means a person born in Latin America, ancestors are from Latin America and speak Spanish, Portuguese or French.
(a) Latin American

> b Hispanic African Americans

5. <u>means</u> The indigenous people, the first people who lived on North and South America for many years.

a) African heritage
 b) Native Americans
 c) African Americans